



# Blackstone/GSO Loan Financing\*

Exploiting the continuing loan recovery

Martin McCubbin

30 May 2019

Key details	Ord. share EUR quote/NAV	Ord. share GBP quote/NAV	C share EUR quote/NAV
Bloomberg code	BGLF LN	BGLP LN	BGLC LN
Share price	€0.8225	72.00p	€0.4900
Last NAV (ex-div.)	€0.8965ps	78.97pps	€0.5739ps
Premium/(discount)	(8.3%)	(8.8%)	(14.6%)
Market cap	€332.9m	£291.4m	€65.4m
Net assets	€362.8m	£319.6m	€76.6m

Source: Company, Bloomberg. Based on published rather than IFRS NAVs. Data as at 28 May 2019, last NAV as at 30 April 2019. \*Current corporate client of Fidante Capital. Each analyst individually certifies, in relation to each security or issuer referred to in this communication, that (1) the views expressed are an accurate reflection of his/her personal views and (2) no part of his/her compensation is linked directly or indirectly to the views so expressed in this communication. This communication contains written material that a third-party firm has engaged Fidante Partners Europe Limited (trading as "Fidante Capital") to provide on an ongoing basis. The third-party firm has paid Fidante Capital to provide this communication. This communication is made available at the same time to any investment firms who wish to receive it and to the public on <u>www.fidante.com</u>. Accordingly, Fidante Capital is of the view that this communication constitutes a "minor non-monetary benefit". This communication has been disclosed to the third-party firm or the relevant issuer and, where appropriate, included in this communication. This communication the to the guilard updated.

## SWOT analysis

trengths	Weaknesses
All credit risk is monitored and controlled by GSO, one of the leading loan managers in the industry Returns from loans benefit from rising interest rates and low default rate environments Long-term realised returns from loans and CLOs have been robust during normal market conditions and the last financial crisis BGCF has most favoured status with regard to the terms relating to the acquired CLO equity investments Being exposed to the entire CLO life cycle ensures the full value is captured CLO benefits include access to term non- mark-to-market financing, extendable reinvestment periods and the reduction of CLO liability costs through refinancing Current annualised dividend yield of 12.2% is sustainable given the prevailing CLO distribution rates Under the AIC methodology, the ongoing charges are 0.4%, with no management fees charged above the CLO level Substantial investment in BGLF by	<ul> <li>Though a Sterling quote was introduced in May 2017, the underlying FX exposure is in Euros and US Dollars and not hedged into Sterling, which may limit the appeal to some UK investors</li> <li>NAV performance can be negatively impacted by asset spread compression, as happened in 2017 and much of H1 2018, in particular for CLOs within their no-call periods</li> <li>Limited liquidity in the BGLF shares, for the EUR and GBP-quoted ordinary shares and the C shares, compared to listed structured credit peers</li> <li>Returns from loans are negatively impacted by falling interest rates and higher default rates, and during periods of reduced market liquidity, as occurred in Q4 2018</li> </ul>
Blackstone provides investor alignment pportunities	Threats
The CLO warehouse structure allows the managers to take advantage of credit market dislocations and issue new CLOs quickly when the opportunities arise	<ul> <li>A rise in realised loan defaults, negatively affecting the performance of the BGCF investments (however, the current expectation for loan default rates remains muted); however, loan spreads would tend to widen if defaults picked up</li> </ul>

Source: Fidante Capital. AIC is the Association of Investment Companies. Past performance is not a reliable indicator of future results.

#### **Overview**

Blackstone/GSO Loan Financing ('BGLF') is the only listed investment company on the London Stock Exchange that invests in European and US CLOs, via the originator, Blackstone/GSO Corporate Funding ('BGCF'). The exposures to European CLOs comply with EU risk retention rules. The company is advised by an experienced manager, GSO Capital Partners, part of The Blackstone Group ('Blackstone'), in a low-cost management structure with ongoing charges of just 0.4%. On top of that, the interests of the company's managers are aligned with investors, as Blackstone holds a substantial proportion of the company's shares.

#### **Ordinary shares**

During 2017 and the first five months of 2018, the portfolio NAV suffered due to declining asset spreads, which reduced the value of the CLOs held by BGCF. In the middle of 2018, however, asset spreads started to stabilise, reflecting the strength of the US economy at the time, together with strong loan issuance, which had a positive impact on the BGLF NAV. From October 2018, loan spreads started to widen, for technical reasons and due to risk aversion in financial markets, which had a dampening effect on the NAV performance. This year has seen a recovery in the loan markets, which has helped to boost BGLF's NAV performance - the NAV total return now stands at +5.7% (in EUR) year-to-date in 2019.1

Uplifts to the company's NAV have come from the refinancing at lower rates of the CLO equity investments held by BGCF, contributing to higher net interest margins (the difference between loan spreads and the cost of borrowed capital), a key driver of NAV performance. Starting in early 2017, the rated liabilities of eleven CLO equity investments in the BGCF portfolio have so far been refinanced (one of which has also been reset) with a further four eligible to be refinanced by June 2019 and additional refinancings beyond that. This will provide further upside potential for the BGLF NAV.

<sup>1</sup> Past performance is not a reliable indicator of future results.

The turnaround in NAV performance from the middle of 2018 can be illustrated by the fact that the rolling 12-month return has recovered to 13.4%, having reached a low of -0.4% at the end of May 2018. This is above its previous high of 13.3% at the end of December 2016.

## "

The rolling 12-month NAV return has recovered to 13.4% from the low of -0.4% at the end of May 2018, and is above its previous high of 13.3% in December 2016.

The improvement in the NAV performance has fed through to the price of the EURquoted ordinary shares, which have recovered rapidly from their c. 15% discount in January. However, they remain at a discount of just more than 8% at present, which is wide compared to the levels at which the shares have traded for more than half of the Company's life.

We believe that BGLF remains an attractive opportunity for investors seeking exposure to floating rate fixed income investments, which have performed better this year than in 2018. The potential for further NAV growth and the possible closing of the discount from the current levels suggest that further decent performance for shareholders may be within reach. On top of that, the current dividend yield is an attractive 12.2%.

#### **C** shares

The BGLF C shares were issued as part of a corporate restructuring of Carador Income\* ('CIFU') in late 2018 and were admitted to trading on 7 January 2019. These C shares reference a pool of assets transferred from CIFU which will be sold over time, with the proceeds to be reinvested in line with the BGLF investment objectives and policy.

Conversion into ordinary shares is expected after a six to twelve-month transitional period.

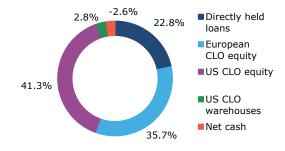
Barring the artificial (non-loss making for investors) NAV decline in January, the NAV performance of the BGLF C shares has been

#### Assets and exposures

#### Blackstone / GSO Corporate Funding

BGCF had net assets of c. €968.4m as at 30 April 2019, with 37.4% of the total capital coming from the BGLF ordinary shares and 27.0% from the BGLF C shares. Directly held loans (less leverage) constituted 22.8% of its net asset value, with European and US CLO equity investments together comprising 77.0% of the net assets. Two US CLO warehouse investments constituted 2.8% of net assets.

#### Fig 1: BGCF portfolio allocation (% of net assets)



Source: Fidante Capital, Company. "WA" - weighted average; 'lev." - leverage. As at 30 April 2019.

#### Fig 2: BGCF portfolio snapshot

	WA asset coupon	WA liability cost	WA lev.
Eur. CLOs	3.70%	1.61%	8.5x
US CLOs	5.98%	4.16%	8.8x
US CLO warehouses	6.05%	3.75%	4.0x
Directly held loans	3.70%	1.45%	2.5x
Total	4.68%	2.66%	7.2x
Source: Fidante (	Capital, Compa	nv. As at 30	) April

Source: Fidante Capital, Company. As at 30 April 2019.

strong since launch, commensurate with recovery in loans and CLO equity valuations observed this year. Trading in the C shares has, however, been light, and they remain at the c. 14.6% discount level reached within around a month of their listing.

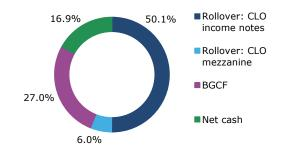
#### **C** Shares

As at 30 April 2019, the C shares had a c. 56% exposure to CIFU rollover assets (29 CLO mezzanine and income notes), 27% in BGCF, and just under 17% in cash. Furthermore, 31% of the original rollover assets had been realised by that date.

BGCF had (par value) investments of c. €478m in 17 European CLO equity investments and c. \$690m in 14 US CLO equity investments as at the end of April 2019. Annualised distributions for those that have made distributions so far range from 10.4% (Griffith Park, closed in September 2016) to 24.4% (Long Point Park, closed in December 2017).

On a look-through basis, as at 30 April 2019, the BGCF portfolio was invested in 682 issuers, held both directly and indirectly, via CLOs and CLO warehouses. The BGCF portfolio assets were 99.4% senior secured and 98.2% floating rate. The largest country exposure was to the US (57.3%), with smaller exposures to France (8.5%) and Luxembourg (7.9%). The portfolio was well-diversified by sector, with the largest exposure being to Healthcare & Pharma (15.7%) and the top five sectors together making up around 52% of the portfolio.

#### Fig 3: C share portfolio allocation (% of net assets)



Source: Fidante Capital, Company. As at 30 April 2019.

### Performance

#### NAV, share price and rating

The BGLF total NAV return (in EUR) since launch to 30 April 2019 was 39.0%, which equates to an annualised total return of 7.2%, and the annualised volatility was 3.0%. The low volatility partly reflects the relative illiquidity of the assets held within the BGCF portfolio and consequently the relative importance of mark-to-model valuations, together with the long-term holding periods for these assets and their stability. The rolling 12-month NAV total return peaked at 13.3% in December 2016, following which it declined to a low of -0.4% in May 2018, recovering strongly thereafter to surpass the previous high by the end of April 2019, attaining a rolling 12-month return of 13.4%.

Over the 17 months to May 2018, the BGLF NAV was negatively impacted by asset spread compression, with some offsetting positive performance coming from rate rises in the US and the refinancing of the Uplifts to the company's NAV have come from the refinancing at lower rates of the CLO equity investments held by BGCF, once their no-call dates passed, contributing to higher net interest margins (the difference between loan spreads and the cost of borrowed capital), a key driver of NAV performance. Starting in early 2017, the rated liabilities of eleven CLO equity investments in the BGCF portfolio have so far been refinanced (one of which has also been reset) at a lower weighted average cost of debt (on average, 1.64% now, as opposed to 2.10% previously). This refinancing had an average month-on-month positive impact on those CLO equity valuations of around 12.7%. A further four are eligible for

> refinancing by June 2019, with additional refinancings after that, providing further NAV upside potential.

The NAV for the Company's C shares was marked down by 2.95% in January 2019, but this was only due to the differences in the

CLO liabilities at tighter spreads. In the middle of 2018, however, asset spreads started to stabilise, reflecting the strength of the US economy at the time, together with strong loan issuance, which had a positive impact on the BGLF NAV. From October 2018, loan spreads started to widen, for technical reasons and due to risk aversion in financial markets, which had a dampening effect on the NAV performance. This year has seen a recovery in the loan markets, which has helped to boost BGLF's NAV performance - the NAV total return now stands at +5.7% (in EUR) for the first four months of 2019.

valuation methodology for the assets rolled over from Carador Income, together with the effects of the large sell-off in loans at the end of 2018. These methodological differences caused a jump in the valuation towards the end of 2018 that was then revised down at the beginning of this year in the new corporate structure. Barring the artificial (non-loss making for investors) NAV decline in January, the NAV performance of the BGLF C shares has been strong since launch, commensurate with recovery in loans and CLO equity valuations observed this year.

## "

The rolling 12-month NAV return has recovered to 13.4% from the low of -0.4% at the end of May 2018, and is above its previous high of 13.3% in December 2016.

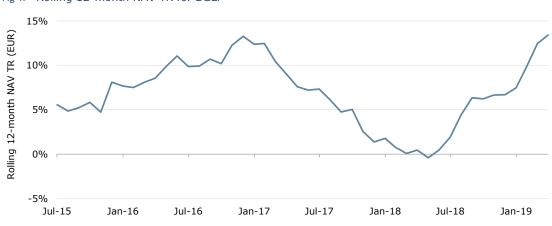
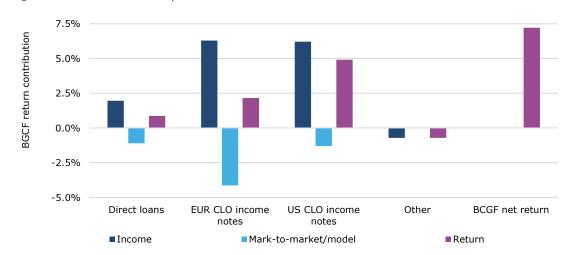


Fig 4: Rolling 12-month NAV TR for BGLF

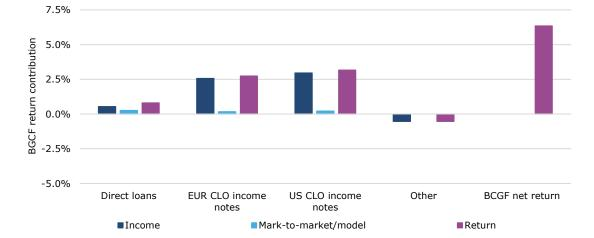
Source: Fidante Capital, Company. To 30 April 2019. Past performance is not a reliable indicator of future results.

The contributions to the BGCF net return in 2018 and year-to-date in 2019 are shown in Fig. 5 and Fig. 6. These charts demonstrate the distinct difference in performance contributions for the two periods which, as has been discussed, saw rather different trends in terms of assets spreads. While the net income derived from the assets held within the portfolio contributed around 13.8% (approximately equal and significant contributions came from the European and US CLO income notes) to the 2018 BGCF return, there was a notable negative impact on the overall portfolio valuation from markto-market/model (MTM) movements of -5.5% (most of this came from the exposure to European CLO income notes). This contrasts with the year-to-date contributions in 2019, which have been 5.5% from income (predominantly from the European and US CLO income notes, 2.6% and 3.0%, respectively) and an additional positive 0.7% from MTM movements (roughly equal contributions from the CLO income notes and the directly held loans). The contribution to the NAV return from the leverage expenses for the directly held loans was -0.9% in 2018 and -0.2% in 2019 year-to-date. Other contributions to net performance came from CLO warehouses, expenses, cash and FX effects.



#### Fig 5: Contributions to BGCF performance - 2018

Source: Fidante Capital, Company. Other includes the effect of CLO warehouses, expenses and cash; rebates on CLOs are included in CLO income; FX effects included; impact of leverage on the directly held loans is -0.9%. Past performance is not a reliable indicator of future results.

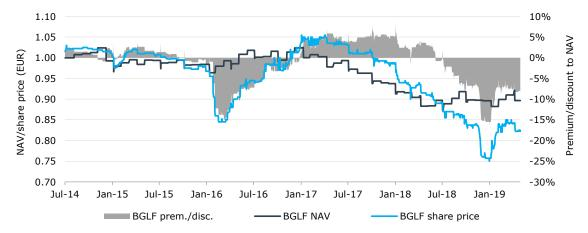


#### Fig 6: Contributions to BGCF performance – 2019 year-to-date

Source: Fidante Capital, Company. Other includes the effect of CLO warehouses, expenses and cash; rebates on CLOs are included in CLO income; FX effects included; impact of leverage on the directly held loans is -0.2%. Past performance is not a reliable indicator of future results. To 30 April 2019.

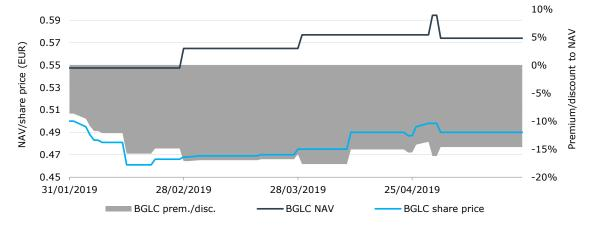
In the last part of December 2018 and into 2019, the Company's EUR-quoted ordinary share price fell dramatically as risk aversion gripped the markets, leading to the share price discount to NAV peaking at around 16% in the middle of January 2019. Subsequently, the improvement in the NAV performance started to be reflected in the price of the shares, leading to an equally rapid recovery in the discount. Another driver of this re-rating may have been the board issuing a reminder to the market, on 23 January 2019, that it had the authority to buy back shares and that it intended to do so (in fact, no shares have so far been repurchased). However, the shares remain at a discount of just more than 8% currently, which is wide compared to the levels at which the shares have traded for more than half of the Company's life. We believe that there is the potential for further narrowing of the discount.

Trading in the C shares has been very light, and they remain at the c. 14.6% discount level reached within around a month of their listing in early January this year.



#### Fig 7: BGLF share price premium/discount

Source: Fidante Capital, Company, Bloomberg. From 22 July 2014 to 28 May 2019. Includes the effect of dividends going ex-dividend. Past performance is not a reliable indicator of future results.



#### Fig 8: BGLC share price premium/discount

Source: Fidante Capital, Company, Bloomberg. From 31 January 2019 to 28 May 2019. Includes the effect of dividends going ex-dividend. Past performance is not a reliable indicator of future results.

#### Summary

BGLF is, in our view, an attractive investment for a wide range of investors. Income oriented investors can benefit from a dividend yield of 12.2%, one of the highest amongst listed structured credit peers and significantly higher than can be achieved in other yield-oriented investments. Investors looking for high quality companies with good management and a relatively high level of security should be aware that BGLF is currently the only UK-listed investment trust that satisfies European risk retention rules, which substantially reduces the risk of moral hazard. Also, GSO is not only the biggest but also one of the most experienced CLO managers in the world, with a 17-year track record sourcing European loan deals and a greater than 20-year track record investing in US loans.

With weakening economic data, the global economy appears to be in the later stages of this current economic cycle. The position of senior loans at the top of the credit structure, secured by the vast majority of the assets owned by the borrowing companies, should provide investors with comfort if there is to be a global downturn. Amid headlines of increasing leverage, weakening documentation, and increasing focus on "covenant lite" loans, GSO's investment process applied to BGCF's portfolio construction is key to selecting an underlying portfolio of high-quality companies supported by robust underlying protections. We continue to believe that the Company is well positioned to access favourable investment opportunities in loans, CLOs and warehouses through its investment in BGCF.

## Appendix

#### Fig 9: Key attributes of the company

Company nameBlackstone / GSO Loan Financing LimitedSectorAlternative income - structured creditListingExchange/Specialist Fund Segment); moved to London StockExchange/Premium Segment from 29 June 2017DomicileJerseyBase currencyEURShare quoteEUR since IPO; in addition, GBP from 29 June 2017ManagementGorporate Funding ('BGCF) on credit; independent non-executive boardTo provide shareholders with stable and growing income returns and to grow the capital value of the investment objectiveTarget performanceMid-teens net total return per annum; predominantly of hoating rate senior securities; investment objective to be achieved through exposure predominantly to floating rate senior securities; investment objective to BGCFTarget performanceMid-teens net total return per annum; predominantly dividend incomeDividendsTarget 10% p.a. (on the C1.00 per share IPO issue price); paid quarterlyGearingNon -EUR underlying FX exposures hedged into EURFX hedgingNon-EUR underlying FX exposures hedged into EURFeesDFF ears an industry standard c. 50bps management fee and a performance fee of 10bps of the angoing annual expenses of BGCF; the net rebate after these costs is expected to meet the majority of the congoing annual expenses of BGCF; the net rebate after these costs is expected to meet the majority of the angoing annual expenses of BGCF; the net rebate after these costs is expected to meet the majority of the angoing annual expenses of BGCF; the net rebate after these costs is expected to meet the majority of the angoing annual expenses of BGCF; the net rebate after these costs is expected to meet the majority of the angoing annual expenses of BGCF;	Attribute	
ListingInitial admission 22 July 2014 (London Stock Exchange/Specialist Fund Segment); moved to London Stock Exchange/Premium Segment from 29 June 2017DomicileJerseyBase currencyEURShare quoteEURManagementBlackstore / GSO Debt Funds Management Europe ('DFME') is the company's adviser; GSO advises Blackstone / GSO Corporate Funding ('BGCF') on credit; independent non- executive boardTo provide shareholders with stable and growing income returns and to grow the capital value of the investment portfolio by exposure predominantly to floating rate senior secured boars held directly and indirectly through CLO osecurities; investment objective to be achieved through exposure to BGCFTarget performanceMid-teens net total return per annum; predominantly dividend income target 10% p.a. (on the C1.00 per share IPO issue price); paid quarterly None at the company level; currently 8.5-8.8 tor CLO equity; currently 4.0x for externally-financed CLO waterousesFX hedgingNon-EUR underlying FX exposures hedged into EUR PME camas an industry standard c. Sobps management fee and a performance fee of 10bps of the aggregate principal balance of each CLO with an IRR trigger of 12% BGCF receives a rebate of the CCD management fees pro rata to the CLO investment held (20% on horizontal strips); GSO charges costs to BGCF in the trobate after these costs is expenses to BGCF in the company served is and proving annual expenses to BGCF in the company level; Diffee anna sen industry standard c. Sobps management fee and a performance fee of 10bps of the aggregate principal balance of each CLO with an IRR trigger 012%FeesDeferences and a performance fee of the CLO management fees pro rata to the CLO investm	Company name	Blackstone / GSO Loan Financing Limited
ListingExchange/Specialist Fund Segment); moved to London Stock Exchange/Premium Segment from 29 June 2017DomicileJerseyBase currencyEURShare quoteEUR since IPO; in addition, GBP from 29 June 2017ManagementBackstone / GSO Debt Funds Management Europe (DFMET) is the company's adviser; GSO advises Blackstone / GSO Corporate Funding ('BGCF') on credit; independent non- executive boardInvestment objectiveBackstone / GSO Corporate Funding ('BGCF') on credit; independent non- executive boardInvestment objectiveBackstone / GSO Corporate Funding ('BGCF') on credit; independent non- executive boardInvestment objectiveBackstone / GSO Corporate Funding ('BGCF') on credit; independent non- executive boardInvestment objectiveBackstone / GSO Corporate Funding ('BGCF') on credit; independent non- executive boardInvestment objectiveBackstone / GSO Corporate Funding ('BGCF') on credit; independent non- executive boardInvestment objectiveBackstone / GSO Corporate Funding ('BGCF') on credit; independent non- executive backieved through exposure to BGCFGearingTarget 10% p.a. (on the C1.00 per share IPO issue price); paid quaretrly None at the company level; currently 2.5x-8 kpr or CLO equity; currently 4.0x for externally-financed CLO warehousesFX hedgingNon-EUR underlying FX exposures hedged into EURFeesDFME earns an industry standard c. Subps management fee and a performance fee of 10bps of the aggregate principal balance of each CLO with an IRA trigger of 12% BGCF receives a rebate of the CLO management fees pro rata to the CLO investment held (20% on horizontal st	Sector	Alternative income – structured credit
Base currencyEURBase currencyEURShare quoteEUR since IPO; in addition, GBP from 29 June 2017Blackstone / GSO Debt Funds Management Europe ('DFME') is the company's adviser; GSO advises Blackstone / GSO Corporate Funding ('BGCF') on credit; independent non- executive boardInvestment objectiveTo provide shareholders with stable and growing income returns and to grow the capital value of the investment portfolio by exposure predominantly to floating rate senior secured loans held directly and indirectly through CLO secure to BacCFTarget performanceMid-teens net total return per annum; predominantly dividend incomeDividendsTarget 10% p.a. (on the C1.00 per share IPO issue price); paid quarterly None at the company level; currently 2.5x for senior secured loans (with term finance); currently 8.5-8.8x for CLO equity; currently 4.0x for externally-financed CLO warehousesFX hedgingNon-EUR underlying FX exposures hedged into EUR No management or performance fees at the company level; DFME earns an industry standard c. 50Dsp management fee and a performance fee of 10Dsp of the aggregate principal balance of each CLO with an IRR trigger of 12% BGCF receives a rebate of the CLO management fees pro rata to the CLO investment held (20% on horizontal strips); GSO charges costs to BGCF and the CompanyOngoing charges*0.44% of NAV (operating expenses in 2018)BeardDecember year-end; monthly NAV estimatesDiscount managementCharlotte Valeur (Chair), Gary Clark (Chair of the Remuneration and Nomination Committee and the NAV Review Committee), Heather MacCallum (Chair of the Audit Committee), Mark Moffat, Steven Wilderspin (Chair of the Remuneration and Nominatio	Listing	Exchange/Specialist Fund Segment); moved to London Stock
Share quoteEUR since IPO; in addition, GBP from 29 June 2017ManagementBlackstone / GSO Debt Funds Management Europe ('DFME') is the company's adviser; GSO advises Blackstone / GSO Corporate Funding ('BGCF') on credit; independent non- executive boardInvestment objectiveTo provide shareholders with stable and growing income returns and to grow the capital value of the investment portfolio by exposure predominantly to floating rate senior secured loans held directly and indirectly through CLO secure to loans held directly and indirectly through CLO secure to bacCFTarget performanceMid-teens net total return per annum; predominantly dividend income Target 10% p.a. (on the £1.00 per share IPO issue price); paid quarterly None at the company level; currently 8.5-8.8x for CLO equity; currently 4.0x for externally-financed CLO warehousesFX hedgingNon-EUR underlying FX exposures hedged into EUR No management or performance fees at the company level; DFME earns an industry standard c. 50Bps management fee and a performance fee of 10Bps post per incipal balance of each CLO with an IRR trigger of 12% BGCF receives a rebate of the CLO manegement fees por state to the CLO investment held (20% on horizontal strips); GSO charges costs to BGCF and the CompanyOngoing charges*0.4% of NAV (operating expenses in 2018)Discount managementDecember year-end; monthly NAV estimates The directors may, at their discretion, repurchase shares when the average discount is more than 7.5% over rolling six-month periodsImage: Discount managementCharlotte Valeur (Chair), Gary Clark (Chair of the Remuneration and Nomination Committee and the NAV Review Committee), Heather MacCallum (Chair of the Audit Committee), Mark Moffat, Stev	Domicile	Jersey
ManagementBlackstone / GSO Debt Funds Management Europe ('DFME') is the company's adviser; GSO advises Blackstone / GSO Corporate Funding ('BGCF') on credit; independent non- executive boardInvestment objectiveTo provide shareholders with stable and growing income returns and to grow the capital value of the investment portfolio by exposure predominantly to floating rate senior securities; investment objective to be achieved through exposure to BGCFTarget performanceMid-teens net total return per annum; predominantly dividend income Target 10% p.a. (on the €1.00 per share IPO issue price); paid quarterlyGearingNone at the company level; currently 2.5x for senior secured loans with term finance); currently 4.0x for externally-financed CLO warehousesFX hedgingNon-EUR underlying FX exposures the degd into EUR No management or performance fees at the company level; DFME earns an industry standard c. SObps management fee and a performance fee of 10bps of the aggregate principal balance of each CLO with an IRR trigger 12% BGCF receives a rebate of the CLO management fees pro rata to the CLO investment held (20% on horizontal strips); GSO charges costs to BGCF? and the companyOngoing charges*0.4% of NAV (operating expenses in 2018)BeortingDecember year-end; monthly NAV estimatesDiscount managementCharlotte Valeur (Chair, Gary Clark (Chair of the Remuneration and Nomination Company company, and head of the Reso company evel; all directors non-executive, and Mark Moffat is not independent	Base currency	EUR
Managementthe company's adviser; GSO advises Blackstone / GSO Corporate Funding ('BGCF') on credit; independent non- executive boardInvestment objectiveTo provide shareholders with stable and growing income returns and to grow the capital value of the investment portfolio by exposure predominantly to floating rate senior secured loans held directly and indirectly through CLO securities; investment objective to be achieved through exposure to BGCFTarget performanceMid-teens net total return per annum; predominantly dividend incomeDividendsTarget 10% p.a. (on the C1.00 per share IPO issue price); paid quarterly None at the company level; currently 2.5x for senior secured loans (with term finance); currently 8.5-8.8x for CLO equity; currently 4.0x for externally-financed CLO warehousesFX hedgingNon-EUR underlying FX exposures hedged into EURFeesNo management or performance fees at the company level; DFME earns an industry standard c. Solps management fee and a performance fee of 10bps of the aggregate principal balance of each CLO with an IRR trigger of 12% BGCF receives a rebate of the CLO investment hell (20% on horizontal strips); GSO charges costs to BGCF; the net rebate after these costs is expenses of BGCF and the CompanyOngoing charges*0.4% of NAV (operating expenses in 2018)ReportingDecember year-end; monthly NAV estimatesDiscount management exview Committee), Heather MacCallum (Chair of the Rewiner and nomination Committee), Mark Moffat, Steven Wilderspin (Chair of the Review Committee), Heather MacCallum (Chair of the Review Committee), Heather MacCallum (Chair of the Risk committee), i all directors non-executive, and Mark Moffat is not independent	Share quote	EUR since IPO; in addition, GBP from 29 June 2017
Investment objectivereturns and to grow the capital value of the investment portfolio by exposure predominantly to floating rate senior secured loans held directly and indirectly through CLO securities; investment objective to be achieved through exposure to BGCFTarget performanceMid-teens net total return per annum; predominantly dividend incomeDividendsTarget 10% p.a. (on the C1.00 per share IPO issue price); paid quarterlyGearingNone at the company level; currently 2.5x for senior secured loans (with term finance); currently 8.5-8.8x for CLO equity; currently 4.0x for externally-financed CLO warehousesFX hedgingNon-EUR underlying FX exposures hedged into EURFeesNo management or performance fees at the company level; palance of each CLO with an IRR trigger of 12% balance of each CLO with an IRR trigger of 12% balance of each CLO with an IRR trigger of 12% balance of each CLO with an IRR trigger of 12%Ongoing charges*0.4% of NAV (operating expenses in 2018)Discount managementThe directors may, at their discretion, repurchase shares when the average discount is more than 7.5% over rolling six-month periodsLifeUnlimitedBoardCharlotte Valeur (Chair), Gary Clark (Chair of the Review Committee), Heather MacCallum (Chair of the ARwier Schurte), Mark Moffat, steven Wilderspin (Chair of the Review Committee), Heather MacCallum (Chair of the ARwier Schurte), and Mark Moffat is not independent	Management	the company's adviser; GSO advises Blackstone / GSO Corporate Funding ('BGCF') on credit; independent non-
Target performancedividend incomeDividendsTarget 10% p.a. (on the €1.00 per share IPO issue price); paid quarterlyNone at the company level; currently 2.5x for senior secured loans (with term finance); currently 8.5-8.8x for CLO equity; currently 4.0x for externally-financed CLO warehousesFX hedgingNon-EUR underlying FX exposures hedged into EUR 	Investment objective	returns and to grow the capital value of the investment portfolio by exposure predominantly to floating rate senior secured loans held directly and indirectly through CLO securities; investment objective to be achieved through exposure to BGCF
DividendsTarget 10% p.a. (on the €1.00 per share IPO issue price); paid quarterlyGearingNone at the company level; currently 2.5x for senior secured loans (with term finance); currently 8.5-8.8x for CLO equity; currently 4.0x for externally-financed CLO warehousesFX hedgingNon-EUR underlying FX exposures hedged into EURFeesNo management or performance fees at the company level; DFME earns an industry standard c. 50bps management fee and a performance fee of 10bps of the aggregate principal balance of each CLO with an IRR trigger of 12%Fee rebatesBGCF receives a rebate of the CLO management fees pro rata to the CLO investment held (20% on horizontal strips); GSO charges costs to BGCF; the net rebate after these costs is expected to meet the majority of the ongoing annual expenses of BGCF and the CompanyOngoing charges*0.4% of NAV (operating expenses in 2018)Discount managementThe directors may, at their discretion, repurchase shares when the average discount is more than 7.5% over rolling six-month periodsLifeUnlimitedBoardCharlotte Valeur (Chair), Gary Clark (Chair of the 	Target performance	
Gearingloans (with term finance); currently 8.5-8.8x for CLO equity; currently 4.0x for externally-financed CLO warehousesFX hedgingNon-EUR underlying FX exposures hedged into EURFeesNo management or performance fees at the company level; DFME earns an industry standard c. 50bps management fee and a performance fee of 10bps of the aggregate principal balance of each CLO with an IRR trigger of 12% BGCF receives a rebate of the CLO management fees pro rata to the CLO investment held (20% on horizontal strips); GSO charges costs to BGCF; the net rebate after these costs is expected to meet the majority of the ongoing annual expenses of BGCF and the CompanyOngoing charges*0.4% of NAV (operating expenses in 2018)ReportingDecember year-end; monthly NAV estimatesDiscount managementCharlectors may, at their discretion, repurchase shares when the average discount is more than 7.5% over rolling six-month periodsLifeUnlimitedBoardCharlotte Valeur (Chair), Gary Clark (Chair of the Review Committee), Heather MacCallum (Chair of the Audit Committee), Mark Moffat, Steven Wilderspin (Chair of the Risk Committee); all directors non-executive, and Mark Moffat is not independent	Dividends	Target 10% p.a. (on the €1.00 per share IPO issue price);
FeesNo management or performance fees at the company level; DFME earns an industry standard c. 50bps management fee and a performance fee of 10bps of the aggregate principal balance of each CLO with an IRR trigger of 12% BGCF receives a rebate of the CLO management fees pro rata to the CLO investment held (20% on horizontal strips); GSO charges costs to BGCF; the net rebate after these costs is expected to meet the majority of the ongoing annual expenses of BGCF and the CompanyOngoing charges*0.4% of NAV (operating expenses in 2018)ReportingDecember year-end; monthly NAV estimatesDiscount managementThe directors may, at their discretion, repurchase shares when the average discount is more than 7.5% over rolling six-month periodsLifeUnlimitedBoardCharlotte Valeur (Chair), Gary Clark (Chair of the Review Committee), Heather MacCallum (Chair of the Risk Committee), Mark Moffat, Steven Wilderspin (Chair of the Risk Committee); all directors non-executive, and Mark Moffat is not independent	Gearing	loans (with term finance); currently 8.5-8.8x for CLO equity;
FeesDFME earns an industry standard c. 50bps management fee and a performance fee of 10bps of the aggregate principal balance of each CLO with an IRR trigger of 12% BGCF receives a rebate of the CLO management fees pro rata to the CLO investment held (20% on horizontal strips); GSO charges costs to BGCF; the net rebate after these costs is expected to meet the majority of the ongoing annual expenses of BGCF and the CompanyOngoing charges*0.4% of NAV (operating expenses in 2018)ReportingDecember year-end; monthly NAV estimatesDiscount managementThe directors may, at their discretion, repurchase shares when the average discount is more than 7.5% over rolling six-month periodsLifeUnlimitedBoardCharlotte Valeur (Chair), Gary Clark (Chair of the Rewueration and Nomination Committee and the NAV Review Committee), Heather MacCallum (Chair of the Risk Committee), all directors non-executive, and Mark Moffat is not independent	FX hedging	Non-EUR underlying FX exposures hedged into EUR
Fee rebatesto the CLO investment held (20% on horizontal strips); GSO charges costs to BGCF; the net rebate after these costs is expected to meet the majority of the ongoing annual expenses of BGCF and the CompanyOngoing charges*0.4% of NAV (operating expenses in 2018)ReportingDecember year-end; monthly NAV estimatesDiscount managementThe directors may, at their discretion, repurchase shares when the average discount is more than 7.5% over rolling six-month periodsLifeUnlimitedBoardCharlotte Valeur (Chair), Gary Clark (Chair of the Remuneration and Nomination Committee and the NAV Review Committee), Heather MacCallum (Chair of the Audit Committee); all directors non-executive, and Mark Moffat is not independent	Fees	DFME earns an industry standard c. 50bps management fee and a performance fee of 10bps of the aggregate principal
ReportingDecember year-end; monthly NAV estimatesDiscount managementThe directors may, at their discretion, repurchase shares when the average discount is more than 7.5% over rolling six-month periodsLifeUnlimitedBoardCharlotte Valeur (Chair), Gary Clark (Chair of the Remuneration and Nomination Committee and the NAV 	Fee rebates	to the CLO investment held (20% on horizontal strips); GSO charges costs to BGCF; the net rebate after these costs is expected to meet the majority of the ongoing annual
Discount managementThe directors may, at their discretion, repurchase shares when the average discount is more than 7.5% over rolling six-month periodsLifeUnlimitedBoardCharlotte Valeur (Chair), Gary Clark (Chair of the Remuneration and Nomination Committee and the NAV Review Committee), Heather MacCallum (Chair of the Audit Committee), Mark Moffat, Steven Wilderspin (Chair of the Risk Committee); all directors non-executive, and Mark Moffat is not independent	Ongoing charges*	0.4% of NAV (operating expenses in 2018)
Discount managementwhen the average discount is more than 7.5% over rolling six-month periodsLifeUnlimitedBoardCharlotte Valeur (Chair), Gary Clark (Chair of the Remuneration and Nomination Committee and the NAV Review Committee), Heather MacCallum (Chair of the Audit Committee), Mark Moffat, Steven Wilderspin (Chair of the Risk Committee); all directors non-executive, and Mark Moffat is not independent	Reporting	, , ,
BoardCharlotte Valeur (Chair), Gary Clark (Chair of the Remuneration and Nomination Committee and the NAV Review Committee), Heather MacCallum (Chair of the Audit Committee), Mark Moffat, Steven Wilderspin (Chair of the Risk Committee); all directors non-executive, and Mark Moffat is not independent	Discount management	when the average discount is more than 7.5% over rolling
Board Remuneration and Nomination Committee and the NAV Review Committee), Heather MacCallum (Chair of the Audit Committee), Mark Moffat, Steven Wilderspin (Chair of the Risk Committee); all directors non-executive, and Mark Moffat is not independent	Life	Unlimited
Website www/blackstone.com/bglf	Board	Remuneration and Nomination Committee and the NAV Review Committee), Heather MacCallum (Chair of the Audit Committee), Mark Moffat, Steven Wilderspin (Chair of the Risk Committee); all directors non-executive, and Mark
	Website	www/blackstone.com/bglf

Source: Fidante Capital, Company. \*Ratio to average net assets.

#### Fig 10: BGLF monthly NAV total return (%, EUR)

Year	Jan	Feb	Mar	Apr	May	Jun	Jul	Aug	Sep	Oct	Nov	Dec	Ann
2014								0.78	0.21	0.26	1.12	-3.05	-0.73
2015	1.36	0.82	0.76	0.86	1.05	-0.07	1.42	0.09	0.57	0.83	0.07	0.07	8.11
2016	0.95	0.67	1.32	1.28	2.31	0.98	0.34	0.13	1.28	0.37	1.96	0.97	13.29
2017	0.14	0.76	-0.53	0.02	0.95	0.63	0.44	-1.01	-0.02	0.65	-0.46	-0.18	1.38
2018	0.52	-0.21	-1.23	0.40	0.08	1.50	1.89	1.46	1.81	0.53	-0.06	-0.14	6.70
2019	1.25	1.90	1.21	1.26									5.73

Source: Fidante Capital, Company. If upfront costs had been paid at the IPO, the December 2014 and 2014 returns would have been -0.95% and 1.42%, respectively. Past performance is not a reliable indicator of future results.

Fig 11: BGLC monthly NAV total return (%, EUR)

Year	Jan	Feb	Mar	Apr	Мау	Jun	Jul	Aug	Sep	Oct	Nov	Dec	Ann
2019	-2.95	3.19	2.14	3.03									5.38

Source: Fidante Capital, Company. Past performance is not a reliable indicator of future results.

#### **IFRS NAV**

The Company, as part of its 2018 final reporting, also published an IFRS NAV as at 31 December 2018 (of €0.8065 per share). The IFRS NAV total return in 2018 was -3.99%, composed of income of +11.38%, offset by a net portfolio movement of -15.37%. Almost the entire difference between the published and IFRS year-end NAVs arose due to the different valuation bases used to determine the value of the investments. For financial reporting purposes and to comply with IFRS, the valuation of BGCF's portfolio annually and semi-annually now uses models that incorporate a "markto-market" approach. At previous year-ends, there were no material differences in the two valuation approaches and, consequently, the financial statements before 31 December 2018 have not required a reconciliation. During Q4 2018, however, there was a large

market sell-off in the broadly syndicated loan market, which resulted in a fall in the NAV of the CLO income notes, driving down the fair value of these assets - though there was a lack of observed CLO income note transactions in the market to back up these valuations. Volatility in the loan and CLO markets had a significant impact on the year-end IFRS NAV compared to the published NAV, which remained relatively stable due to its hold to maturity strategy and its valuation of long-term CLO income note investments based on expected cash flows. The BGLF board has stated that it will continue to assess the performance of the Company using the published NAV. However, going forward, the board and the Company's adviser may give additional information and commentary on market colour, credit risk exposure and any material divergence between the published and IFRS valuations.

#### RESEARCH

Joachim Klement +44 20 7832 0956 jklement@fidante.com

Martin McCubbin +44 20 7832 0952 mmccubbin@fidante.com

#### MARKET MAKING

STX 79411 79412

**Mark Naughton** +44 20 7832 0991 mnaughton@fidante.com

**Anthony Harm** +44 20 7832 0995 aharmer@fidante.com

#### **UK SALES**

**Daniel Balabanoff** +44 20 7832 0955 dbalabanoff@fidante.com

Max Bickford +44 20 7832 0934

**Hugh Ferrand** 

Mike Rumbold +44 20 7832 0929 mrumbold@fidante.com

Justin Zawoda-Martin +44 20 7832 0931 jzawodamartin@fidante.com

#### **INTERNATIONAL** SALES

**Ian Brenninkmeijer** +46 8 1215 1361 ibrenninkmeijer@fidante.com

Yves van Langenhove AAMYS\* (Fidante Partners) +34 468 29 08 04 yvanlangenhove@fidante.com CORPORATE FINANCE

John Armstrong-Denby +44 20 7832 0983 jdenby@fidante.com

Nick Donovan +44 20 7832 0981 ndonovan@fidante.com

Will Talkington +44 20 7832 0936 wtalkington@fidante.com

\*AAMYS is a tied agent of Fidante Partners Europe Limited which is authorised and regulated by the Financial Conduct Authority of the United Kingdom and also trades as Fidante Capital

mbickford@fidante.com

+44 20 7832 0935 hferrand@fidante.com

#### **Important Information**

This is a marketing communication and is not, and should not, be considered as independent investment research. It is issued by Fidante Partners Europe Limited ("Fidante Partners") which is authorised and regulated by the Financial Conduct Authority ("FCA"). Fidante Partners Europe Limited trades as "Fidante Partners" and "Fidante Capital". Fidante Partners Europe Limited is a wholly owned subsidiary of Challenger Limited, a company listed on the Australian Securities Exchange Limited.

This marketing communication is for persons who are Eligible Counterparties or Professional Clients (for the purposes of the FCA rules) only and it is not available to Retail Clients. It is being distributed (a) in the United Kingdom to, and is directed only at, persons who are (i) investment professionals as defined in Article 19 of the Financial Services and Markets Act 2000 (Financial Promotion) Order 2005 (the "Promotion Order") or (ii) are persons to whom this marketing communication may otherwise lawfully be issued or passed on or (b) outside the United Kingdom to, and is directed only at, persons to whom this marketing communication may be lawfully issued or issued without compliance with any filing, registration, approval or other requirement in the relevant jurisdiction, and in each such case without the inclusion of any further warnings or statements as required by the Promotion Order, or other applicable law or regulation, which are not included in this marketing communication (all such persons together being referred to as "relevant persons"). Neither this marketing communication nor any of its contents may be received by, acted on or relied on by persons who are not relevant persons.

No part of this marketing communication may be published, distributed, extracted, re-utilised or reproduced and any attempt to do so may be restricted or prohibited by law. Recipients are required to inform themselves of, and comply with, all such restrictions or prohibitions and none of Fidante Partners or any other person accepts liability to any person in relation thereto.

Fidante Partners does not produce independent investment research within the meaning of the FCA Handbook of Rules and Guidance. Accordingly, this marketing communication is non-independent research within the meaning of those rules, which means it is a marketing communication under the Markets in Financial Instruments Directive ("MiFID") and it has not been prepared in accordance with legal requirements designed to promote the independence of investment research, and it is not subject to any prohibition on dealing ahead of the dissemination of investment research. However, Fidante Partners has policies to manage the conflicts which may arise in the production of non-independent research, including preventing dealing ahead and Fidante Partners operates a conflict of interest policy in regard to research. This includes physical and electronic information barriers procedures and the operation of a cultural Chinese Wall. For further information, please view the following policies:, Chinese Walls Policy, Information Barrier Procedures.

Fidante Partners acts as a market maker, corporate broker and, from time to time, bookrunner to companies in the closed-end listed investment company sector. A list of all companies in relation to which Fidante Partners acts as market maker and/or corporate broker and/or bookrunner (and the relevant dates of any closing of any such capital raise) can be viewed here: Market Making Stocks, Corporate Appointments.

Fidante Partners may have an economic interest (for example, minority equity interest or fee entitlement) in investment managers of the funds of which it provides services (such as corporate finance, listing sponsorship, market maker, corporate broker and bookrunner).

Please <u>click here</u> for the Fidante Partners research policy.

This marketing communication does not constitute a personal recommendation or take into account the particular investment objectives, financial situation or particular needs of any specific recipient. It is not intended to provide the sole basis for any evaluation of an investment decision. Your attention is drawn to the date of issue of this marketing communication and of the opinions expressed herein. Before acting on any advice or recommendations in this marketing communication, recipients should consider whether it is suitable for their particular circumstances and, if necessary seek professional advice, including tax advice. Recipients of this marketing communication should note that: All investments are subject to risk; the value of shares may go down as well as up; you may not get back the full amount that you have invested; past performance is not a guarantee of, and cannot be relied on as a guide to, future performance; fluctuations in exchange rates could have adverse effects on the value or price of, or income derived from, certain investments.

This marketing communication is for informational purposes only and does not constitute, and should not be viewed as, an offer, invitation or solicitation in respect of securities or related other financial instruments nor shall it be construed as a recommendation for Fidante Partners to effect any transaction to buy or sell securities or related financial instruments on behalf of any recipient nor shall it, or the fact of its distribution, form the basis of or be relied upon in connection with, any contract or commitment in relation to such action. The securities that may be described in this marketing communication may not be eligible for sale in all jurisdictions or to certain categories of investors.

This marketing communication is based upon information which Fidante Partners considers reliable, but such information has not been independently verified and no representation is made that it is, or will continue to be accurate or complete and nor should it be relied on as such. This marketing communication is not guaranteed to be a complete statement or summary of any securities, markets, documents or developments referred to in this marketing communication.

Any statements or opinions expressed in this marketing communication are subject to change without notice. Neither Fidante Partners, any member of the Challenger Limited group nor any of their directors, officers, employees or agents shall have any liability (including negligence), however arising, for any error, inaccuracy or incompleteness of fact or opinion, or lack of care, in this communication's preparation or publication; provided that this shall not exclude liability which Fidante Partners has to a customer under the Financial Services & Markets Act 2000 or under the Rules of the Financial Conduct Authority.

This marketing communication contains certain forwardlooking statements, beliefs or opinions. These statements concern future circumstances and results and other statements that are not historical facts, sometimes identified by the words "believes", "expects", "predicts", "intends", "projects", "plans", "estimates", "aims", "foresees", "anticipates", "targets", "may", "will" and similar expressions. Such statements reflect current views with respect to future events and are subject to risks and uncertainties because they relate to events and depend on circumstances that will occur in the future. These forward-looking statements are based on current plans, estimates, projections and expectations. These statements are based on certain assumptions that, although reasonable at this time, may prove to be erroneous. No statement in this marketing communication is intended to be a profit forecast. No representations or warranties, express or implied, are given as to the achievement or reasonableness of and no reliance should be placed on, such statements, including (but not limited to) any projections, estimates, forecasts or targets contained herein. Fidante Partners does not undertake to provide any additional information, update or keep current information contained in this marketing communication, or to remedy any omissions in or from this marketing communication. There are a number of factors that could cause actual results, developments, financial targets and strategic objectives to differ materially from those expressed or implied by statements in this marketing communication. Fidante Partners, nor any other person intends, and no person assumes any obligations, to update information or statements set forth in this marketing communication. You should not place reliance on forward-looking statements which speak only as at the date of this document.

Where references to external resources such as internet websites are provided these are for reference purposes, and the external resources are not intended to be included as part of this publication; Fidante Partners plc has not checked and is not responsible for any external content, and makes no representation as to its reliability or accuracy. Any dispute, action or other proceeding concerning this marketing communication shall be adjudicated within the exclusive jurisdiction of the courts of England. All material contained in this marketing communication (including in this disclaimer) shall be governed by and construed in accordance with the laws of England and Wales.

#### **Fidante Partners Europe Limited**

Authorised and Regulated by the Financial Conduct Authority

Fidante Partners Europe Limited trades as "Fidante Partners" and "Fidante Capital".

Registered Office: 1 Tudor Street, London EC4Y 0AH. Registered in England and Wales No. 4040660.

